

2,276 SQ.FT. TWO STOREY



Elevation A

All drawings and renderings are an artist's concept and may vary slightly from the final product. E. & O.E. All home styles are available in any of the colour packages. Each colour package has two elevations to choose from. Speak to your New Home Sales Representative for more details.



South River is proudly brought to you by Gemini Homebuilders





2,276 SQ.FT. TWO STOREY



Elevation B

All drawings and renderings are an artist's concept and may vary slightly from the final product. E. & O.E. All home styles are available in any of the colour packages. Each colour package has two elevations to choose from. Speak to your New Home Sales Representative for more details.

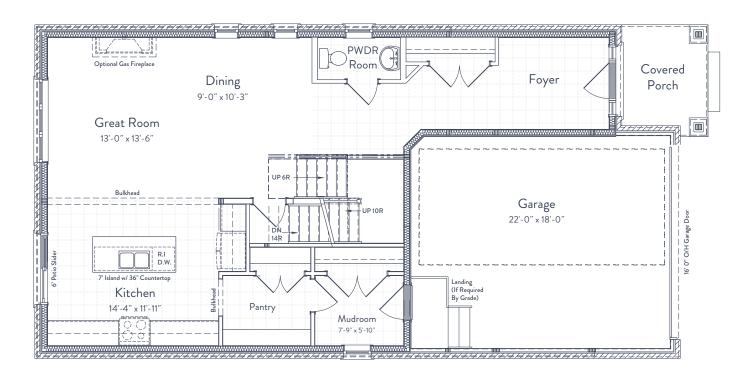


South River is proudly brought to you by Gemini Homebuilders

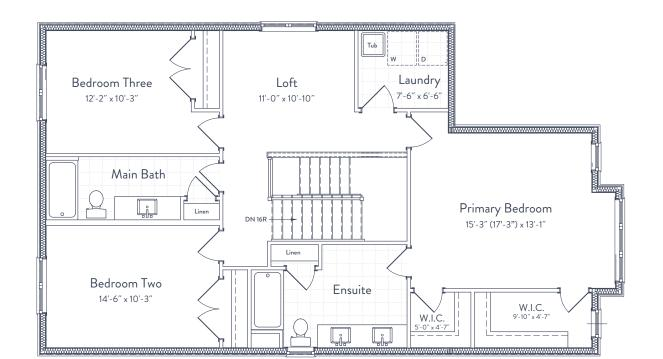


SOLACE				
FINISHED LIVING SPACE	UNFINISHED LIVING SPACE	BEDROOMS	BATHS	
2,275 SQ FT	893 SQ FT	3	2.5	

MAIN LEVEL:



SECOND LEVEL:



Interior and exterior configuration varies by floor and specifications are subject to change without notice. See a sales representative for further information. E.&O.E.

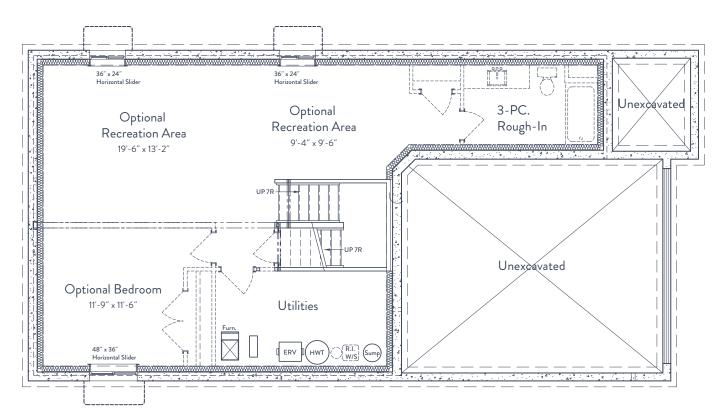


South River is proudly brought to you by Gemini Hombuilders.



SOLACE				PAGE 2/2
FINISHED LIVING SPACE	UNFINISHED LIVING SPACE	BEDROOMS	BATHS	
2,275 SQ FT	893 SQ FT	3	2.5	

BASEMENT:



Interior and exterior configuration varies by floor and specifications are subject to change without notice. See a sales representative for further information. E.&O.E.



South River is proudly brought to you by Gemini Hombuilders.

